Hookin' to the Beat – 3D Peyote Pod – Heartbeat


The number of beads to be used for any particular colour will be shown in the box for that colour together with the letter (ie 2A, 4G, etc.)

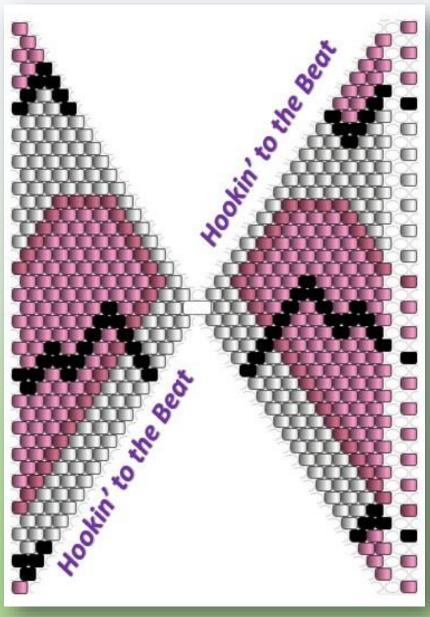
However, where a number/letter combo is shown in brackets such as (4A) or (2A), this indicates that the beads should be woven together such as in the base round or in corner herringbone stitches.

		No. of beads	No. of beads	No. of beads
Code	Colour	for 2 pod	for 3 pod	for 4 pod
		pieces	pieces	pieces
Α	White	406	609	812
В	Black	118	177	236
С	Pink	128	192	256
D	Dark Pink	406	609	812

Knowledge of how to make pods is assumed

Please note that this particular pattern belongs to Hookin' to the Beat and, as such, should not be used except for your own personal use. You may sell the items you make from this pattern, but not the pattern itself!






Hookin' to the Beat – 3D Peyote Pod – Heartbeat

R1 & 2 (A A A) Pass needle back through 1st bead, knot and then add

(A A) Then, pass the needle back through to make the following:

PLEASE TAKE CAREFUL NOTE OF ANY BRACKETS!

R3	(A A)	1A 1A	R14 (A A) (A A)	2A 1D 3C 1B 3C 2A 2A 5C 1B 1C 1D 2A
R4	(A A)	2A 2A	R15 (A A) (A A)	2A 1D 3C 1B 3C 1D 2A 2A 1D 5C 1B 1C 1D 2A
R5	(A A)	2A 1D 1D 2A	R16 (A A) (B B)	2A 1D 3C 1B 4C 3A 3A 6C 1B 1C 1D 2A
R6	(B B) (A A)	2A 2D 2D 2A	R17 (A A) (C B)	2A 1D 3C 1B 4C 1D 2A 1B 3A 1D 5C 1B 2C 1D 2A
R7	(A A)	1B 1A 1D 1C 1D 1D 1C 1D 1A 1B	R18 (A A) (C B)	2A 1D 4C 1B 3C 1D 2A 1B 1C 4A 1D 4C 1B 3C 1D 2A
R8	(A A)	1A 1B 1D 2C 1D 1D 2C 1D 1B 1A	R19 (B B) (C B)	2A 1D 5C 1B 2C 1D 3A 1B 1C 5A 1D 4C 1B 3C 1D 2A
R9	(A A)	2A 1B 3C 1D 1D 3C 1B 2A	R20 (B C) (C C)	1B 1A 1D 5C 1B 2C 1D 4A 1B 1C 1B 5A 1D 4C 1B 3C 1D 2A
R10	(A A)	2A 1D 1B 3C 1D 1D 3C 1B 1D 2A	R21 (B C) (C C)	1C 1B 1D 5C 1B 2C 1D 5A 1B 1C 1C 1B 5A 1D 4C 1B 3C 1D 2A
R11	(A A)	2A 1D 1C 1B 3C 1D 1D 3C 1B 1C 1D 2A	R22 (C C) (C C)	1C 1B 1D 5C 1B 2C 1D 6A 1B 1C 2C 1B 5A 1D 3C 1B 4C 1D 1A 1B



Zip Row Once Row 23 is done, do an extra row on next side to enable zipping of the pod pieces together:

(1C) 1C 1B 1D 5C 1B 2C 1D 6A 1B 2C (1C)

(A A)

R13 (A A)